# **Gas/Hydraulic Valve Operators**

Safe and Efficient Gas Pipeline Control









Bettis has been a global leader in valve control for high pressure natural gas operation for more than 55 years.

Bettis gas/hydraulic valve operators have proven themselves as a safe means of valve control in any climate or terrain, from remote desert to arctic conditions.

Torques of up to 6,000,000 lb in and thrusts to 650,000 lbs provide the reliability for operating at the highest pipeline pressure.



## **Design and Construction**

Emerson Process Management – Valve Automation is recognized worldwide for the reliability of its actuators under the most demanding conditions. The gas/hydraulic products epitomize the quality and performance required for controlling high pressure natural gas pipelines in remote locations and under severe climatic conditions.

Bettis<sup>™</sup> gas/hydraulic actuators are used to automate valves located on gas transmission pipelines, often travelling hundreds of miles through inhospitable areas where there are no low pressure instrument air or high pressure hydraulic supply lines available. Bettis actuators are available in either rotary, quarter-turn models or in linear models.

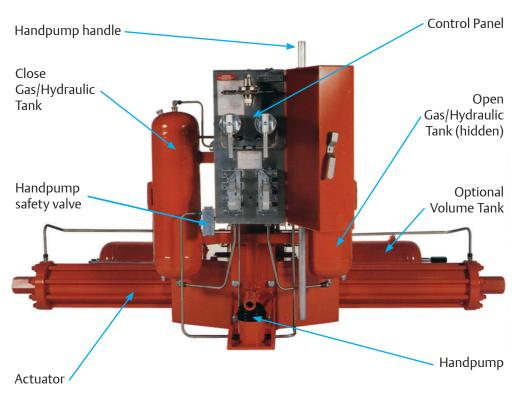
The gas/hydraulic actuators operate using pressurized gas from the pipeline as its power source, requiring reliability and safety features built into the valve operator system. Since the line gas is a potential hazard, Bettis actuators use a clean, non-explosive hydraulic fluid as an oil barrier rather than direct line gas.

### **Features and Benefits**

- High Pressure Uses a high pressure gas supply (typically from gas pipeline) as power source.
- Excellent sealing All models have zero leak pistons and rod seals with materials selected to suit application .
- High torques and thrusts Rotary quarter-turn models have torques to 6,000,000 lb. in (678,000 Nm)and linear models with thrusts up to 650,000 lbs (2,891,200 N).
- Adaptability Adaptable for all types of gas compositions including sour (NACE) and wet gas.
- Aluminum alloy actuator body and controls – For exceptional corrosion resistance and low temperature applications.
- Many control system options including remote control, high/low shutoff and linebreak.
- Hydraulic hand pump for emergency operation.
- Piston with non-metallic wear ring to prevent piston/cylinder scuffing.
- Reliable tanks Bettis actuators use pressure vessels manufactured and certified (U stamp) to ASME Section VIII as standard.
- Standard operating temperature is -50°F to 150°F (-46°C to + 66°C).
- Standard operating pressure to 1,440 PSIG.



## **Assembly and Features**



### Quarter-Turn Operators

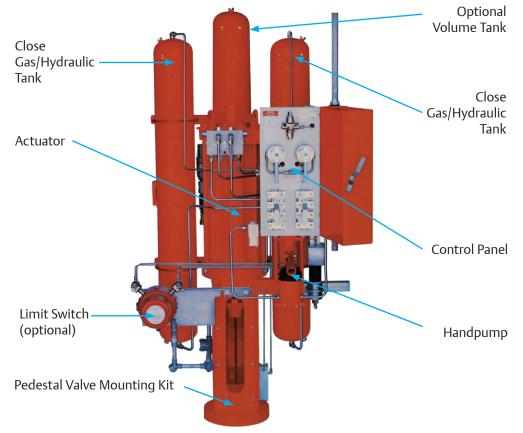
Incorporates a scotch-yoke design for converting linear motion to rotary motion, with breakaway torques from 5,000(565 Nm) to 6,000,000 lb. in (678,000 Nm).

- Readily adaptable for all quarterturn valves, 90° +/- 10° adjustable rotation standard, limited rotation available.
- Standard light weight cast aluminum drive cases. Optional ductile iron or cast steel cases available.
- Replaceable top and bottom yoke bearings.
- Torque limiting devices available
- Integral drive rod deflection stabilizers to absorb side loads.
- Visual valve position indication
- Readily adaptable for fail safe operation.

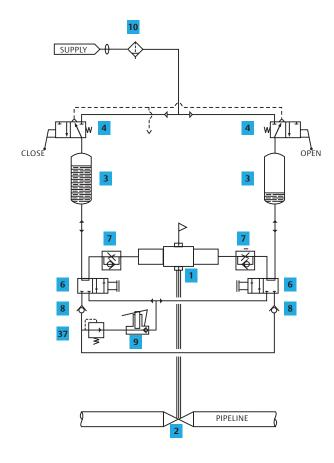
### Linear Gate Valve Operators

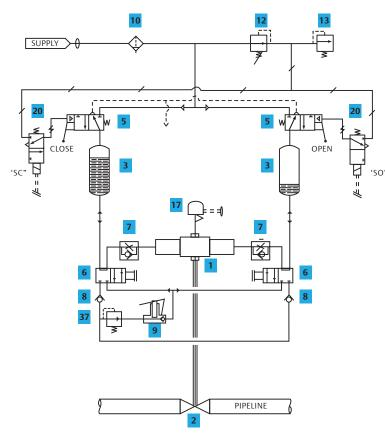
Hydraulic pressure generating thrust is applied directly to the valve stem through the piston/rod assembly providing full, direct power to the valve stem. These operators provide adjustable shock-free operation.

- Readily adaptable to all rising stem valves.
- Direct connection to the valve stem.
- Materials of construction to suit process or ambient conditions.
- Thrust limiting devices available.
- Special locking valve maintains operator and valve in any desired position and provides thermal relief protection.
- Visual valve position indication
- Readily adaptable for fail safe operation.
- Widely used in pipeline system, critical production and process applications.



## Control Schematics (Quarter-turn Operator shown)





#### Typical Control Schematics for Two-Way Manual Operation

**Operations:** 

- Operate 3-way valve (4) to open or close with power gas
- Operate selector valve (6) to enable respective handpump direction

Other control arrangements are available to suit customer applications. For example:

- Line break detection
- Fail close/open by remote signal
- Energize to open, manual close
- Energize to close, manual reset to open

#### **Component List**

Manual Operation

- 1 Operator
- 2 Line Valve
- 3 Gas/Hydraulic Tank
- 4 3-Way Valve, Manual
- Selector Valve
- 7 Speed Control Valve
- 8 Check Valve
- 9 Handpump
- 10 Filter
- 37 Handpump Safety Valve

#### Legend

 $\rightarrow$ Power Gas $\rightarrow$ Return $\rightarrow$ Hydraulic $\bowtie$ Closed==Electrical $\rightarrow$ Instrument $\rightarrow$ Field Connection- $\rightarrow$ Vent $\rightarrow$ Plugged Port $\bowtie$ Open $\rightarrow$ Signal $\rightarrow$ Signal

### Typical Control Schematics for Two-Way Electric Operation

**Operations:** 

- Energize solenoid 'SC' to close or "SO" to open
- Solenoids must be de-energized at end of stroke

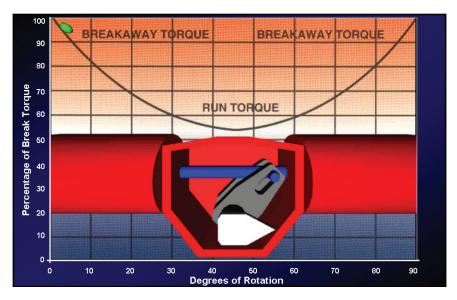
#### **Component List**

**Electric Operation** 

Operator 1 9 Handpump Line Valve 10 Filter Gas/Hydraulic Tank 3 12 Regulator 3-Way Valve, Manual/Pilot 13 5 **Relief Valve** Selector Valve 17 Limit Switch Speed Control Valve 20 Solenoid Valve, N.C. Check Valve 37 Handpump Safety Valve



## **Scotch Yoke Mechanism**



The scotch yoke mechanism for Bettis quarter-turn valve operators produces a torque curve that closely matches the valve actuation requirements when converting linear output into rotary motion. The scotch yoke produces greater torque value at the beginning and end of each stroke of the piston, precisely where it is required to operate most types of valves. The torque outputs produced by double-acting actuators are expressed as breakaway and run torque. The breakaway torque is that produced at the beginning and the end of the scotch yoke rotation. The run torque is that produced at the mid-point (45 degrees) of the scotch yoke rotation.



Emerson brands for most common control accessories:

Digital Valve Controllers: Positioners: Regulators: Switch boxes: Wireless position monitor: Solenoid valves: Fisher<sup>®</sup> Fisher<sup>®</sup> TopWorx TopWorx ASCO Numatics<sup>™</sup> World Area Configuration Centers (WACC) offer sales support, service, inventory and commissioning to our global customers. Choose the WACC or sales office nearest you:

#### **NORTH & SOUTH AMERICA**

#### **MIDDLE EAST & AFRICA**

19200 Northwest Freeway Houston TX 77065 USA T +1 281 477 4100 F +1 281 477 2809

Av. Hollingsworth 325 Iporanga Sorocaba SP 18087-105 Brazil T +55 15 3238 3788 F +55 15 3228 3300

#### ASIA PACIFIC

No. 9 Gul Road #01-02 Singapore 629361 T +65 6501 4600 F +65 6268 0028

No. 1 Lai Yuan Road Wuqing Development Area Tianjin 301700 P. R. China T +86 22 8212 3300 F +86 22 8212 3308 P. O. Box 17033 Dubai United Arab Emirates T +971 4 811 8100 F +971 4 886 5465

P. O. Box 10305 Jubail 31961 Saudi Arabia T +966 3 340 8650 F +966 3 340 8790

24 Angus Crescent Longmeadow Business Estate East P.O. Box 6908 Greenstone 1616 Modderfontein Extension 5 South Africa T +27 11 451 3700 F +27 11 451 3800

#### EUROPE

For complete list of sales and manufacturing sites, please visit

www.emersonprocess.com/valveautomationlocations Or contact us at info.valveautomation@emerson.com

Berenyi u. 72- 100 Videoton Industry Park Building #230 Székesfehérvár 8000 Hungary T +36 22 53 09 50 F +36 22 54 37 00

©2016 Emerson Process Management. All rights reserved.

The Emerson logo is a trademark and service mark of Emerson Electric Co. Bettis™ is a mark of one of the Emerson Process Management family of companies. All other marks are property of their respective owners.





www.emersonprocess.com/bettis

DOC.6P.GH.US Rev E 01-16