
ValveLink™ SNAP-ON™ Application

- Communicate with both HART® and FOUNDATION™ Fieldbus FIELDVUE™ digital valve controllers in the same application
- Online, in-service performance diagnostics identify faults, list possible causes, and recommend corrective actions
- Schedule automatic valve tests and generate detailed diagnostic reports
- Reduce time to complete commissioning and turnarounds



The ValveLink SNAP-ON $^{\text{M}}$ application provides advanced information on the health of your valves so you can use your maintenance resources where they are needed most.

The Power of Diagnostics

AMS Device Manager allows easy access to powerful device diagnostics for configuration, calibration, and documentation of the operating characteristics of HART® and FOUNDATION™ Fieldbus Fisher® FIELDVUE digital valve controllers.

Using the ValveLink SNAP- $ON^{\mathbb{M}}$ application, an instrument engineer, maintenance technician, or operator can obtain the information needed to solve problems before they affect the process.

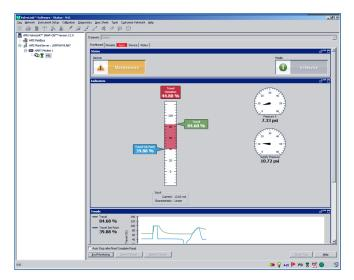
The ValveLink SNAP-ON application's diagnostic capabilities permit you to select only those control valves that need to be rebuilt during plant turn arounds to optimize use of your valuable maintenance resources.

Communicate with a Single Application

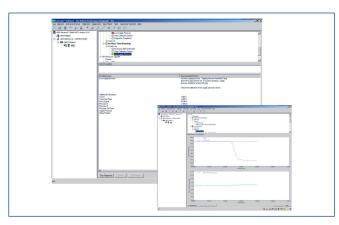
The ValveLink SNAP-ON application remotely communicates with HART FIELDVUE instruments (DVC2000, DVC5000, DVC6000, and DVC6200 Series) over the existing 4-20 mA signal wiring using the HART communication standard. The same application also remotely communicates with FOUNDATION Fieldbus FIELDVUE instruments (DVC6200f, DVC5000f, and DVC6000f Series) over the fieldbus H1 segment. Information for all series of instruments is presented in a consistent, easy-to-interpret interface that provides:

- A view of all connected instruments.
- Intuitive dashboard to monitor operational parameters and alerts.
- Review and comparison of diagnostic graphs.
- Instrument setup and calibration.
- Data import and export.

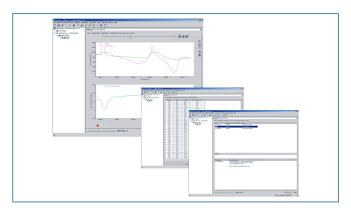




ValveLink Dashboard delivers key operation information, including instrument status and travel & pressure indicators with live trending.



Online Performance Diagnostics (PD) tests are available upon request or automatically on a pre-selected daily, weekly, or monthly schedule.



Performance Diagnostics provide online, in-service predictive diagnostics to identify faults and list possible causes and recommended corrective actions for each fault.

When your intelligent field devices are online with AMS Device Manager, you will be able to see and identify problems before they affect your process and the quality of your product. By delivering accurate, real-time information, AMS Device Manager saves you time and money.

Performance Diagnostics

Predictive in-service diagnostics monitor the health of the valve assembly and provide customized diagnostics for advanced troubleshooting.

Performance Diagnostics tests help detect problems with air leakage, valve assembly friction and deadband, instrument air quality, loose connections, supply pressure restriction, and valve assembly calibration. When a problem is identified, the diagnostic provides a description and severity of the problem, a probable cause, and recommended action.

In-service diagnostics for troubleshooting allow custom diagnostics to be set up to collect data at a high-frequency rate and present the data in a graphical format. When an issue is so complex that external expertise is required, the data may be exported from the custom diagnostic and sent to an expert for evaluation, thereby minimizing the need for an onsite visit.

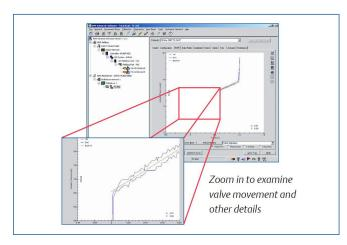
Real-Time Notification of Problems

Performance Diagnostics enable the use of diagnostics while the valve is in-service and operating. Tests can be performed to identify problems with the entire control valve assembly, such as:

- Red/Yellow/Green condition indicator, including:
 - I/P and Relay Integrity
 - Supply Pressure
 - Relay Adjustment
 - Air Mass Flow
 - Travel Deviation
 - 1-Button Sweep

www.emerson.com/ams 2

Performance Diagnostics are available upon demand or can be scheduled to automatically run on a daily, weekly, or monthly basis.



Diagnostic tests help you detect emerging valve repair requirements before they impact performance.

Advanced Diagnostics

Predictive out-of-service diagnostics vary the digital valve controller set point and plot valve operation to provide insight into the dynamic performance of the valve/actuator assembly. Advanced Diagnostics, such as valve signature, dynamic error band, and step response, assist in the identification of emerging valve problems quickly and accurately.

The Valve Signature diagnostic is used to:

- Evaluate valve friction, deadband, and shutoff capability.
- Calculate actuator spring rate and bench set.
- Identify potential packing problems.
- Compare current condition to previous baseline condition.

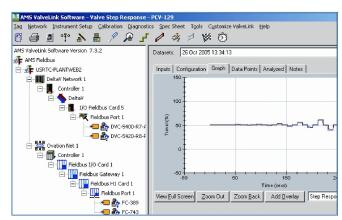
The Dynamic Error Band diagnostic is used to analyze hysteresis, deadband, and dynamic error.

The Step Response diagnostic allows you to evaluate how well the valve tracks an input change. By minimizing dead time, deadband, and overshoot, process control is greatly enhanced.

With the Step Response test you can:

- Validate tuning parameters.
- Obtain a numerical analysis for overshoot, hysteresis, dead time, t63, and t86.
- Define up to 30 steps.

A performance step test provides a predefined sequence of 21 steps. This test allows you to quickly evaluate valve and actuator response to signal change and determine maximum deadband.



Use the Step Response test to verify instrument tuning and valve response to signal changes.

Setup and Test FIELDVUE Instruments for SIS Applications

Use the ValveLink SNAP-ON application to setup and test the final control element in Safety Instrumented System (SIS) applications. The ValveLink SNAP-ON application for SIStiered digital valve controllers provides:

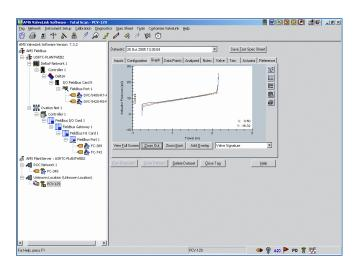
- A wizard that sets up the digital valve controller for use in an SIS application.
- The capability to initiate a partial stroke test of the final control element without requiring a process shutdown. Without disturbing the process, you can run a partial stroke test to prove the valve will respond on demand. Store partial stroke test results for future comparison and study.
- Documentation for statutory authorities. Every event performed with the ValveLink SNAP-ON application is logged with a time- and date-stamp to document that tests were run and how the valve assembly responded.
- Diagnostic information to allow predictive maintenance of the final control element. No need to unnecessarily shut down the process to perform maintenance on the safety shutdown valve.

Schedule Performance Diagnostics and SIS Partial Stroke Diagnostics

With the Scheduler, you can schedule Performance Diagnostics and SIS Partial Stroke diagnostics to run on a specified recurring daily, weekly, or monthly schedule. A summary of the outcome of scheduled tasks is available from within the Scheduler. For complete details you can view the resulting diagnostic graphs and analyses. Using the ValveLink SNAP-ON application, any resulting alerts will be visible from Audit Trail and Alert Monitor.

Automate Repetitive Actions by Setting Up Batches

With Batch Runner, you can set up the ValveLink SNAP-ON application to automatically run diagnostics tests, calibrate, or upload configuration data to multiple valves with a specified routine. During a turnaround or production change, you can upload configurations, run the Performance Tuner to optimize tuning, or even reset the instrument clock without any interaction by personnel. Batch Runner reduces redundancy and increases consistency by allowing you to set up a batch once, and repeatedly run that set of actions on different groups of valve assemblies.



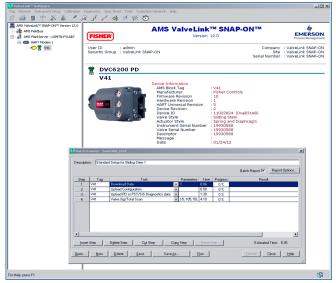
Use total scan information to evaluate valve performance and determine if maintenance is required.

Save Time with Concurrent Batch

Concurrent Batch allows you to execute a valve signature, step-response test or auto travel calibration on multiple valves at the same time. This greatly reduces plant downtime and can improve productivity with up to 80% time saving (during a turnaround). The diagnostics data is saved in the instrument and can be uploaded at any time while the instrument is back in-service and the process is running. The concurrent batch files can be saved and reused in the future to perform similar tasks.

Use Signature Series Tests to Benchmark Valve Performance

Current diagnostic tests can be overlaid with Signature Series tests performed by the factory when the valve was manufactured. ValveLink Signature Series tests are performed on Fisher control valves equipped with the FIELDVUE digital valve controller when specified as part of the original valve order. By importing Signature Series data into the ValveLink SNAP-ON application, you can compare the as-shipped performance with the valve's current operating condition.



Use Batch Runner to automate diagnostic tests and other repetitive activities.

Reports

Reports can be generated that include Performance Diagnostics and Advanced Diagnostics data. These reports can be generated from various locations in the ValveLink SNAP-ON application.

- Quick Report
- Current Dataset Report
- Custom Report
- Batch Report

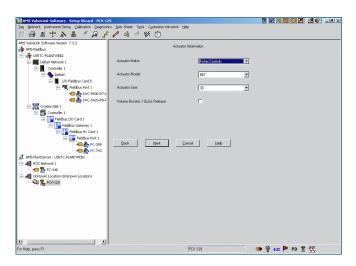
Reduce Commissioning Time

Save time by using the configuration and calibration capabilities of the ValveLink SNAP-ON application to perform these commissioning tasks online:

- Automatically calibrate travel.
- Setup Concurrent Batch to run calibration on multiple devices at same time.
- Verify dynamic response to input changes.
- Step-by-step instrument setup and calibration.

The Setup Wizard asks basic questions about the valve and actuator to simplify and speed commissioning. You can even customize the Setup Wizard so that:

- Instrument configurations are optimized for specific applications.
- Alert points, travel cutoffs, travel limits, and characterization are consistently applied.
- Manual entry is eliminated.



The Setup Wizard makes setting up your valves fast and easy.

Automatically Optimize Valve Performance

The Performance Tuner lets you easily adjust a FIELDVUE digital valve controller for optimum performance. When mounting a FIELDVUE digital valve controller to either a Fisher or a third party valve, the Performance Tuner can optimize valve performance for you.

www.emerson.com/ams 5

Table 1: ValveLink Software Capability

Description		ValveLink SNAP-ON AW7071VLxxxxx
HART Modem		(4)
HART Multiplexer		(4)
DeltaV™ HART I/O		(4)
Ovation™ HART I/O		(4)
USB Fieldbus Interface		(4)
PRM/Centum HART I/O		
FOUNDATION™ Fieldbus H1 PC Card		
FOUNDATION Fieldbus Ovation H1		(4)
FOUNDATION Fieldbus DeltaV H1		(4)
FOUNDATION Fieldbus PRM/Centum H1		(4)
	Valve Signature	
	Dynamic Error Band	_
	Drive Signal Test	_
Advanced Diagnostics	Step Response	_
Advanced Diagnostics	Step Response Analysis and Overlay	
	Performance Step Test	_
	Status Monitor	
	Stroke Valve	_
Performance Diagnostics	I/P & Relay Integrity Diagnostic	(5)
	Travel Deviation Diagnostic	(5)
	Supply Pressure Diagnostic	(2)
	Relay Adjustment Diagnostic	(2)
	Air Mass Flow Diagnostic	(2)
	One-Button Diagnostic	(5)
	Valve Friction/Deadband Estimation	(5)
	Valve Friction/Deadband Trending	(5)
	Profiler	(5)
	Triggered Profile	(2, 5)
	SIS Partial Stroke	(2)
Network Scan	Trending	
	Event Messenger	
	Modbus	

www.emerson.com/ams 6

Batch Runner	
Concurrent Batch Runner	(2)
Scheduler	(1)
Data Sync	
Firmware Download	(2)
Temporary Tiering	(2)
SIS Support	(2)
Instrument Level StepUp	
Minimum / Maximum Tag Limit	5 / 2000 (Unlimited)

Indicates capability available.

- (1) Scheduler can be used with both HART and FOUNDATION Fieldbus devices.
- (2) DVC6000, DVC6200, DVC6000f, DVC6200f.
- (3) FOUNDATION Fieldbus only.
- (4) AMS Device Manager based capability. The ValveLink SNAP-ON does not control or limit this functionality.
- (5) Performance Diagnostics are available for the DVC2000, DVC5000, DVC6000, and DVC6200 instruments through the AMS Device Manager HART multiplexer interface.

Performance Diagnostics are available for DVC2000, DVC6000 and DVC6200 instruments through the System Interface to PROVOX® or DeltaV but not for DVC5000 instruments.

 $Performance\ Diagnostics\ are\ available\ for\ the\ DVC2000,\ DVC5000,\ DVC6000\ and\ DVC6200\ instruments\ through\ the\ System\ Interface\ to\ an\ Ovation\ system.$

Ordering Information

Description	Part Number
AMS ValveLink SNAP-ON Application	AW7071VLxxxxx; where xxxxx refers to the number of DVC tags
AMS ValveLink SNAP-ON Scaleup	AW7071VLUPxxx

©2023, Emerson. All rights reserved.

The Emerson logo is a trademark and service mark of Emerson Electric Co. The AMS logo is a mark of one of the Emerson family of companies. All other marks are the property of their respective owners.

The contents of this publication are presented for informational purposes only, and while diligent efforts were made to ensure their accuracy, they are not to be construed as warranties or guarantees, express or implied, regarding the products or services described herein or their use or applicability. All sales are governed by our terms and conditions, which are available on request. We reserve the right to modify or improve the designs or specifications of our products at any time without notice.

Contact Us

@ www.emerson.com/contactus



