HyVision and SafeVision

Valve Position Monitoring







HyVision and **SafeVision**Engineered Valve Position Monitoring integrated with your actuator

Rugged & Corrosion Resistant

To meet the challenges of today's process environments, both enclosures are manufactured from state-of-the-art materials that provide superior strength and maximum resistance to attack from corrosives.

Visual Indication

HYTORK's visual indication is the largest, most easily seen indicator available. Protected by the virtually unbreakable polycarbonate cover, accurate position indication can be viewed from almost any angle.

Switches

Both enclosures accept a large choice of switch designs, including hermetically sealed reed switches, V3 micro switches, proximity sensors, plus other control accessories. Up to four switches and other feedback devices can be installed. The right choice for your application.

Easy Switch Position Setting

Both enclosures feature Kwik Set Cam adjustment for easy, precision position indication and calibration.

Superior Sealing

"O" ring seals are used to provide reliable protection against the ingress of solids and liquids.

A Multiple Use Junction Box

Both enclosures are available with multiple conduit entries and multiple internal terminal wiring strips. Efficient use of the housings eliminates the need for separate electrical junction boxes. Solenoid valves, limit switches and other feedback devices can all be wired in this one single enclosure. A real cost and time saver.

VDI/VDE Accessory Mounting

All HYTORK enclosures meet the VDI/VDE international accessory mounting standards for ease of assembly and application. An universal VDI/VDE accessory mounting platform is available.

Bus Communication

Both enclosures are suitable for bus communication technologies (AS-interface, Profibus DP and PA).



■ Micro switch,

Proximity Sensor, Reed switch,
and Pneumatic switch options

- High visibility visual indication
- Flow path monitoring for multiport valves
- Eliminates additional Junction Boxes
- **■** Kwik Set switch position setting
- Suitable for bus communication
- Corrosion Resistant





A rugged, explosion proof enclosure, designed to meet CENELEC EN 50 018 Code EExd requirements. A two part epoxy coating provides a corrosion resistant exterior to the aluminium housing. Also available in COMMANDO bonded coating for more aggressive environments. The indicator cover is manufactured from high impact polycarbonate. Also available without visual indication. Available with up to 4 conduit entries and switch wiring for up to 20 terminals. The unique split shaft design allows the cover and visual indicator to be removed as a complete unit within the smallest possible space.

Specifications

General Specifications

Temperature Range:

Standard: -40°C to 100°C (-40°F - 212°F)

Visual Indicator Options:

0° to 90° 0° to 180°

Many Flow Path Monitoring Options. Alternative Colours and Languages

available on request.



Standard Electrical Thread Forms:

Standard: M20 Optional: M25

> 1/2" & 3/4" NPT Threads PG13.5 European

Compatible Switch Options:

Standard: 2 x V3 SPDT

Mechanical Micro Switches

Optional: 1 - 4 Switches

- Proximity Sensors- DPDT Switches

- Reed Switches

- Pneumatic Switches

Mechanical Switches Electrical Ratings (Resistive Loads)

SPDT						
AMPs	VAC	VDC				
15	125	-				
15	250	-				
0.5	-	125				
0.25	-	250				

DPDT	
AMPs	VAC
10	125
10	250
-	-
-	-

Hazardous area selection guide

Area Class	Classification Division	Method of Protection	US (NEC 500)	Hytork product
	I	Intrinsically Safe	I/S	HyVision or SafeVision
1/11	1	Explosion Proof	Class I, Div I&II, Groups C&D Class I, Div I&II, Groups E,F&G Class I, Div II, Groups A&B	Explosion Proof SafeVision UL listed (Cert.No.Ex 030496-100737)
Ingess Prote	ection	Dust & Waterjet protected	NEMA 4, 4X	HyVision or SafeVision





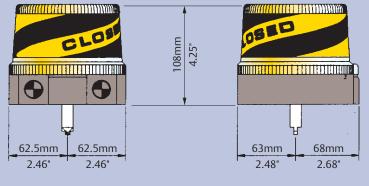
Specifications Bus components

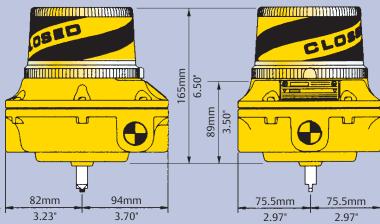





Specification	HyVision Profibus [®] DP	HyVision Profibus [®] PA	HyVision ASI
Fieldbus Card:			
I/O Input	2 for position indication	2 for position indication	2 for position indication
Output	2 for one or two solenoids	2 for one or two solenoids	1 for the solenoid valve
Operating temperature	-25° to +80°C	-25° to +80°C	-25° to +80°C
	-13° to +176°F	-13° to +176°F	-13° to +176°F
Power supply	24VDC	By the bus system	By the bus system
Max.current	252mA	16mA (inc.solenoid)	100mA
Isolation	Galvanic	-/-	-/-
Solenoid:			
Туре	Single or dual coil	Single or dual coil solenoid	Single coil
Supply	24 VDC, 2.6 W max.	with piezotronic component	24 VDC, 2.6 W max.

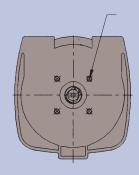
Dimensions





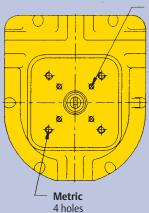


Mounting Details



Metric 4 holes M6 x12mm deep equi-spaced on a 50mm PCD

Imperial 4 holes 1/4"-20UNCx 5/8" deep equi-spaced on a 1.968" PCD



Metric 4 holes M6 x12mm deep equi-spaced on a 50mm PCD

Imperial 4 holes 1/4"-20UNCx 5/8" deep equi-spaced on a 1.968" PCD

4 holes M8 x10mm deep on a 2.25" (57.15mm) square

Imperial 4 holes 3/8"-18UNCx 3/8" deep on a 2.25" square

Emerson Process Management Valve Automation Division Hytork

6 Bracken Hill
Southwest Industrial Estate
Peterlee, Co. Durham
SR8 2LS
United Kingdom
T: +44 (0191) 518-0020
F: +44 (0191) 518-0032
E: info.Hytork@EmersonProcess.com

www.hytork.com

Emerson Process Management Valve Automation Division Hytork

9009 King Palm Drive Tampa Florida 33619 United States of America

T: +1 (813) 630-2255 F: +1 (813) 630-9449

E: info.Hytork.USA@EmersonProcess.com

Important:

Due to Emerson's continuing commitment to engineered product advancement, data presented herein is subject to change. Pictures, schematics and other graphics contained herein are published for illustration purposes only and do not represent product configurations or functionality.

© 2002 Emerson, All rights reserved. All rights to trade marks reside with their respective owners.





