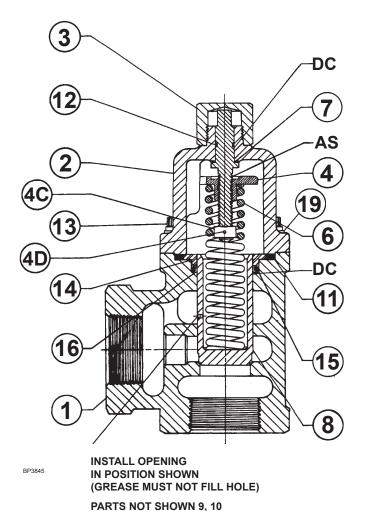
## Types N100, N100A, & N110 Bypass Valves and Type N120 Back Pressure Valve

## **Parts List**

Key	Description	Part Number	
1	Body 1-inch NPT 1 1/4-inch NPT 1 1/2-inch NPT 2-inch NPT 2 1/2-inch NPT		2P384419232 2P383219172 2P382719232 3R195119232 3R195219232
		N100A 1 thru	N100 2 and
2 3 4	Body Size Spring Case Closing Cap Spring Adjuster Assembly Includes keys 4A, 4B, 4C, and 4D	<b>1 1/2-Inches</b> 1P382819172 1P382947062	2 1/2-Inches 2R195419272 1P360809022 1R1963000A2
6	Adjusting Screw Gasket	4D004407000	4D405507000
	25-75 PSI Range 50-150 PSI Range	1P384137022 1P383838992	1R195537022 1R1956T0012
7*	Adjusting Screw Gasket	1P383006162	1P417928992
8 9	Inner Valve	T1157735032 1A368228982	1R195746172 1A368228982
10	Drive Screw (2 required) Nameplate	Not Orderable	
11*	O-Ring	T12942T0012	1R195806992
12*	O-Ring	T12946T0012	T12945T0012
13	Screw (4 required)	1V1542X0012	T12724T0012
14	Washer	1P383935132	1R196035012
15* 16*	O-Ring	T12947T0012 1P384306442	T12941T0012 1R196206442
17	Cap Seal Pipe Plug	T13718T0012	T13718T0012
18	Instruction Tag	T1007606992	
19	Lock Washer (4 required)	1C225728982 1A505628982	
20	Instruction Manual	D45000	)1T012

<sup>\*</sup> Recommended Spare Part



DC - USE DOW CORNING NO.3 GREASE **AS - USE ANTI-SEIZE ON THREADS** 

Figure 1. Type N100 Bypass Valve





## **Parts List**

Key	Description	Part Number
1	Body 3/4-inch NPT	T1058019232
2	1-inch NPT Valve Guide Orifice	T1058419232 T20819T0012
3	Valve Plug Type N110	T1058135022
4	Type N120 Diaphragm	T1069235032 1E621702052
5	Diaphragm Head Nut	T1057809012 T1059325552
7	Spring Case	T1059525552
8	Spring 25-75 PSI	T1057737082
	50-150 PSI Set 12 PSI (N120 only)	T1057637082 T1069737022
9	Spring Adjustment Assembly (includes Keys 9A, 9B, 9C & 9D)	
	Type N110 Type N120	T10579000A2 T10699000A2
10	O-Ring Type N110	T12946T0012
	Type N120	T1069606562
11 12	Union Nut Seal Cap	1E471119062
	Type N110 Type N120	1P382947062 T1069347062
13 14	Washer Pipe Plug	1P383006162 T13718T0012
15 16	Instruction Tag	T1007606992
17	O-Ring (N120 Only) O-Ring (N120 Only)	1K314806992 T12945T0012
18 19	O-Ring Washer (N120 Only) Machine Screw (N120 Only)	1D335935072 16A0429X012
20	Instruction Manual	D450001T012

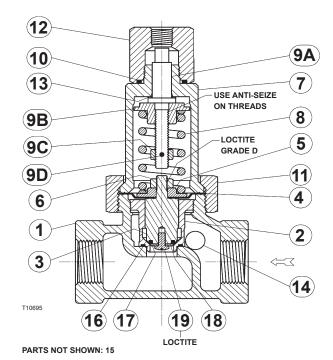


Figure 2. Type N120 Back Pressure Valve

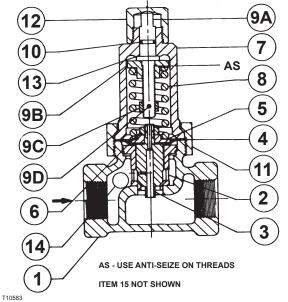


Figure 3. Type N110 Bypass Valve

## LP-Gas Equipment

**Emerson Process Management Regulator Technologies, Inc.** 

USA - Headquarters

McKinney, Texas 75069-1872 USA Telephone: 1 (800) 558-5853 Telephone: 1 (972) 548-3574

For further information visit www.fisherregulators.com/lp

The Emerson logo is a trademark and service mark of Emerson Electric Co. All other marks are the property of their prospective owners. Fisher is a mark owned by Fisher Controls, Inc., a business of Emerson Process Management.

The contents of this publication are presented for informational purposes only, and while every effort has been made to ensure their accuracy, they are not to be construed as warranties or guarantees, express or implied, regarding the products or services described herein or their use or applicability. We reserve the right to modify or improve the designs or specifications of such products at any time without notice.

Emerson Process Management does not assume responsibility for the selection, use or maintenance of any product. Responsibility for proper selection, use and maintenance of any Emerson Process Management product remains solely with the purchaser.

