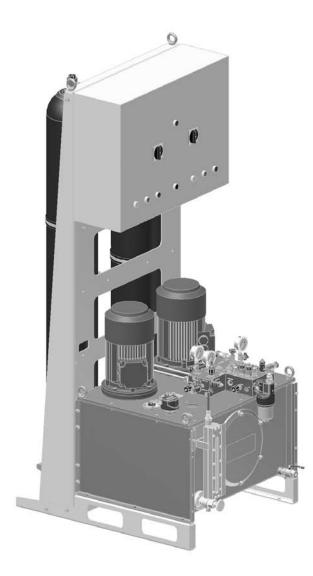
Product Data Sheet SD 6001-2E04 June 2009

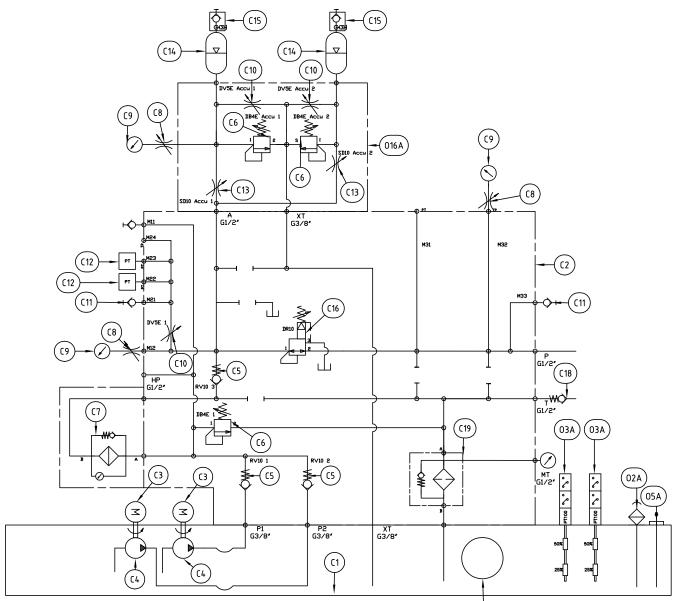
# Damcos<sup>®</sup> SPU - Model A System Power Unit





#### **Damcos**<sup>®</sup>

## Hydraulic diagram:



(C20)

Qty

2

1

1 1 1

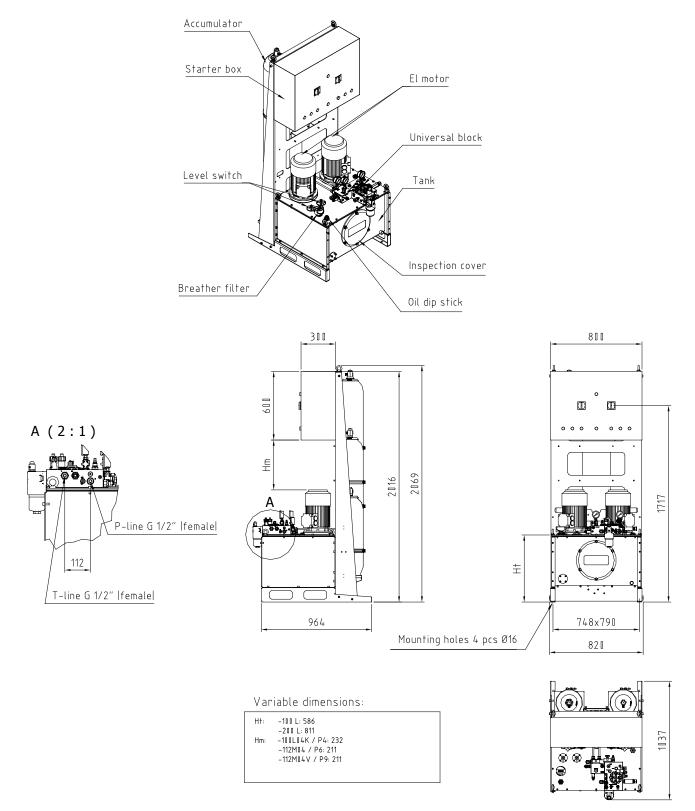
2 1 1

		Qty	Description	ltem
		1	Tank	C1
		1	Universal block	C2
		2	3 phase el motor	63
		2	Hydraulic pump XV2P	C4
Description	ltem	3	Check valve RV10A	٢5
or with burst disc and filling port	C15	3	Pressure relief valve DB4E	C6
ure reducing valve w. relief function	C16	1	Pressure filter DF 60	С7
valve for tank RV-12	C18	3	Manometer valve FT291	C8
n filter RFM	C19	3	Manometer E63	٢9
tion cover	C20	3	Flow control valve DV5E	C10
her filter BF	02A	2	Test port PF 1/4"	C11
switch 25%, 50% and PT100	03A	2	Internal pressure transmitter HDA 4445	C12
stick	05A	2	Needle valve SD10	C13
ulator block without backup valve	016A	2	Accumulator bladder	C14

#### **Product Data Sheet**

SD 6001-2E04 June 2009

### **Dimensions:**



The Emerson logo is a trademark and service mark of Emerson Electric Co. Damcos and the Damcos logotype are registered trademarks of Damcos A/S. All rights reserved. The contents of this publication are presented for information purposes only, and while effort has been made to ensure their accuracy, they are not to be construed as warranties or guarantees, expressed or implied, regarding the products or services described herein or their use or applicability. All sales are governed by our terms and conditions, which are available upon request. We reserve the right to modify or improve the designs and specifications of our products at any time without notice. Damcos A/S accepts no responsibility for any errors that may appear in this publication.

This product is developed and managed by: Emerson Process Management Damcos A/S Aaderupvej 41 DK-4700 Naestved T +45 5578 7200 F +45 5578 7272

For global contacts: www.EmersonProcess.com/marine



© 2008 Damcos A/S